Minimum constrained



adaptive monopulse estimation in radio interference

Hirofumi Fukushima, Ryuhei Takahashi, and Nobuhiro Suzuki

Information Technology R&D Center, Mitsubishi Electric Corporation, Kamakura, Japan

Monopulse estimation

• Monopulse technique is extensively used in practical applications, such as radar, communications, and sonar systems, because of its ease of implementation and low computational complexity. <u>However, its performance</u> deteriorates under radio interference as it cannot separate the desired signal from interference.

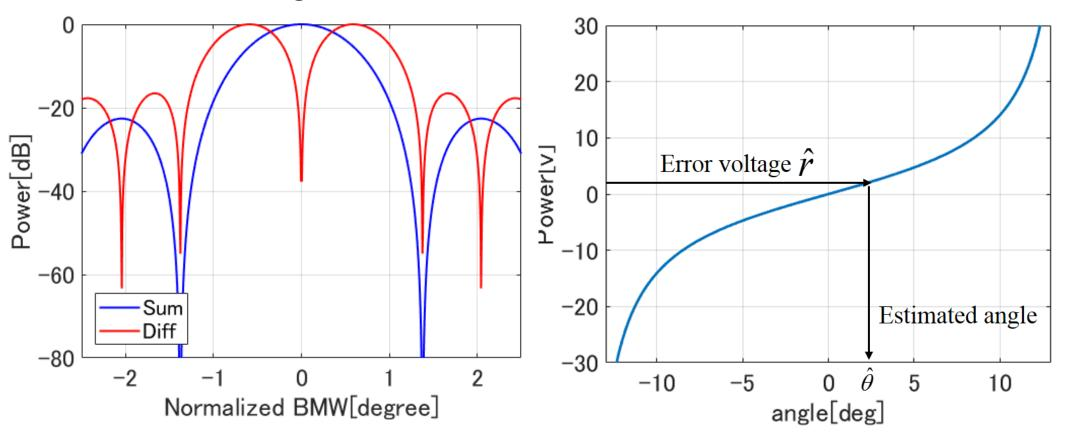
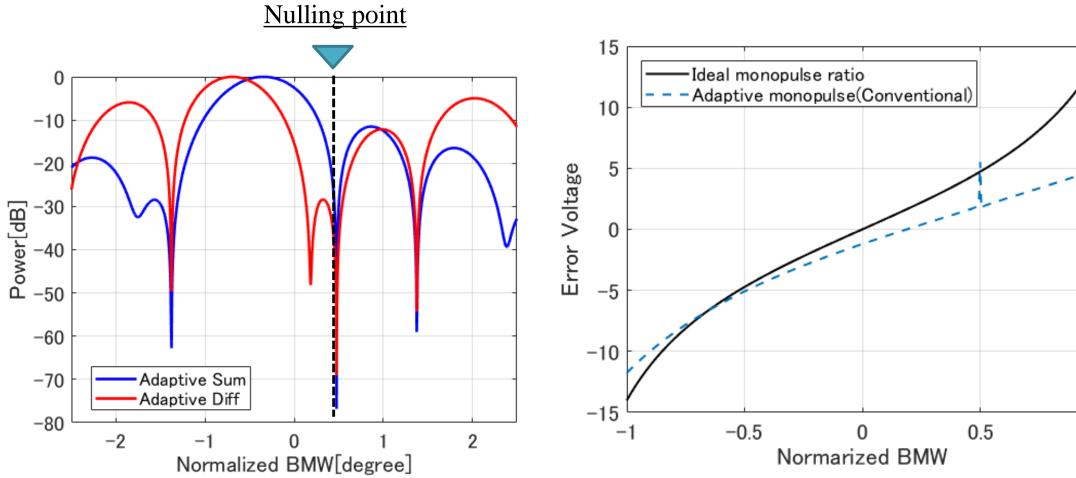


Fig. 1. Sum and difference beam pattern and monopulse ratio curve without radio interference

Adaptive monopulse estimation

• To address monopulse problem, an adaptive processing technique has been applied to the monopulse technique, called an adaptive monopulse. However, <u>because of this nulling, the</u> sum and difference patterns are distorted relative to the sum and difference beams with no radio interference



• Conventional monopulse weight

$$\boldsymbol{W}_{\Sigma} = \boldsymbol{a}(\boldsymbol{\theta}_{0}) \quad \boldsymbol{W}_{\Delta} = \dot{\boldsymbol{a}}(\boldsymbol{\theta}_{0})$$

Fig. 2. Adaptive sum and difference beam pattern and monopulse ratio curve with radio interference • Conventional adaptive monopulse weight

$$\boldsymbol{W}_{\Sigma-adaptive} = \boldsymbol{\gamma}_{\Sigma} \boldsymbol{R}^{-1} \boldsymbol{W}_{\Sigma} \quad \boldsymbol{W}_{\Delta-adaptive} = \boldsymbol{\gamma}_{\Delta} \boldsymbol{R}^{-1} \boldsymbol{W}_{\Delta}$$

Proposed method

• To improve on the conventional method, we proposed a minimum constrained adaptive monopulse technique so that the monopulse ratio can be preserved without wasting degrees of freedom.

Two constrained condition

Solution of the monopulse ratio does not change

```
r_{proposed}(\theta_0) = r(\theta_0) = 0
```

$$\operatorname{Re}\left(\frac{W_{\Delta}^{H}a(\theta_{0})}{W_{\Sigma}^{H}a(\theta_{0})}\right) = \operatorname{Re}\left(\frac{\dot{a}^{H}(\theta_{0})a(\theta_{0})}{a^{H}(\theta_{0})a(\theta_{0})}\right) = 0$$

First condition $W_{\Lambda}^{H}a(\theta_{0})=0$

2 Solution of the monopulse ratio slope also does not change

$$\dot{r}_{proposed} \left(\theta_{0} \right) = \dot{r} \left(\theta_{0} \right)$$

$$\dot{r}_{proposed} \left(\theta_{0} \right) = \operatorname{Re} \left[\frac{W_{\Delta}^{H} \dot{a} \left(\theta_{0} \right) \left\{ W_{\Sigma}^{H} a \left(\theta_{0} \right) \right\} - W_{\Delta}^{H} a \left(\theta_{0} \right) \left\{ W_{\Sigma}^{H} \dot{a} \left(\theta_{0} \right) \right\}}{\left| W_{\Sigma}^{H} a \left(\theta_{0} \right) \right|^{2}} \right]$$

$$= \operatorname{Re} \left[\frac{W_{\Delta}^{H} \dot{a} \left(\theta_{0} \right)}{\left| W_{\Delta}^{H} \dot{a} \left(\theta_{0} \right) \right|^{2}} \right]$$

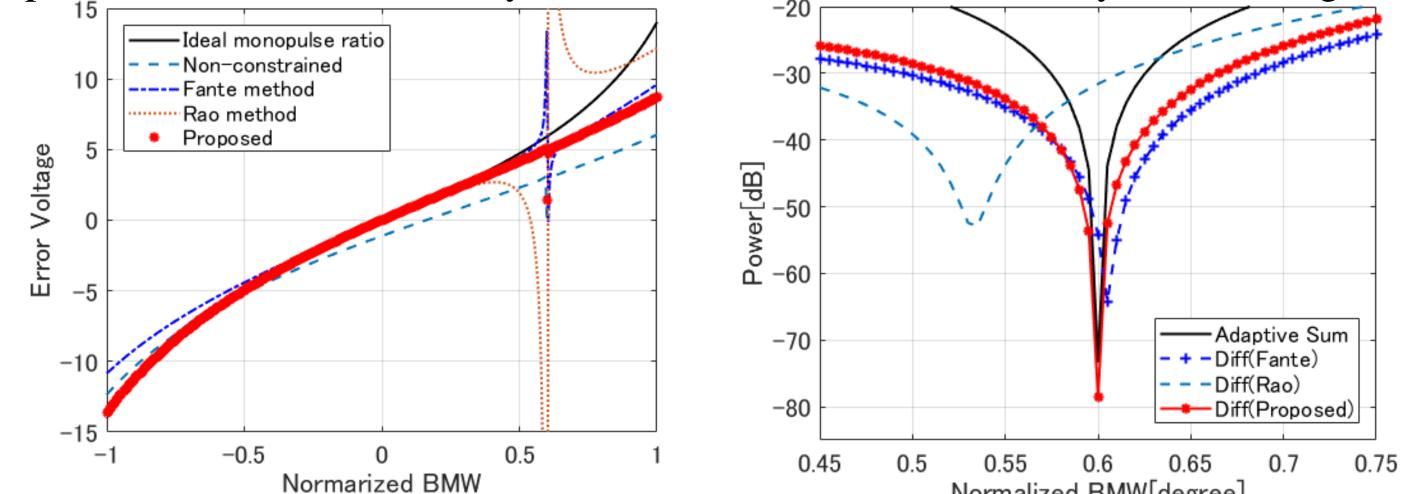
Proposed constrained adaptive delta weight

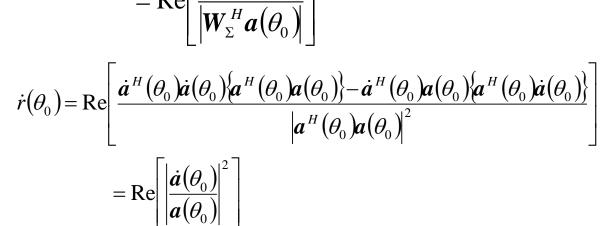
$$\min_{W_{\Delta}} \left(P_{out} = \frac{1}{2} W_{\Delta}^{H} R_{xx} W_{\Delta} \right) \implies W_{\Delta - proposed} = R_{xx}^{-1} C_{pro} \left(C_{pro}^{H} R_{xx}^{-1} C_{pro} \right)^{-1} H_{pro}^{*}$$
subject to $C_{pro}^{H} W_{\Delta} = H_{pro}$

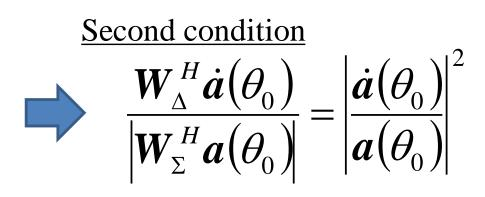
Simulation results

min W_{Δ}

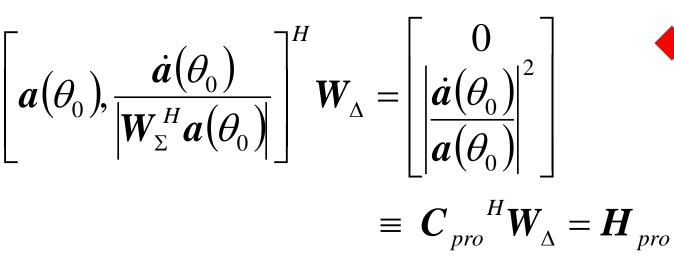
• Proposed method can preserve the monopulse ratio and can maintain exact nulling position comparable to or more accurately than the other methods while only constraining two points.







• Condition of the delta weight



Normalized BMW[degree]

Fig. 3. Monopulse ratio and sum and difference beam pattern with interference angle: 0.6×BMW(Beamwidth).

Table. 1. Parameters for simulation

Item	Value	
Array Configuration	16 element Uniform rectangular array with half wavelength interval	
Snapshot Number	256	
SNR	10 dB	
INR	25 dB	
Target DOA	0 deg	
Interference DOA	0.45BMW*, 0.6BMW *BMW:Beam width	

Conclusion

• Table 2 shows the powers at the interference angles after applying each adaptive weight, and it is clear that the proposed method is superior to the other methods.

Table. 2. Parameters for simulation

Interference angle	Interference angle 0.6 BMW	Interference angle 0.45BMW
Proposed method	-68.8 dB	-64.8 dB
Fante	-53.0 dB	-51.7 dB
Rao	-32.2 dB	-34.3 dB

• We proposed a minimum constrained adaptive monopulse technique. An evaluation of the proposed method showed that the proposed method can preserve the monopulse ratio without wasting degrees of freedom and that it can suppress radio interference better than the other two methods.